
FOR SALE

GAUGHAN COMPANIES

SITES AVAILABLE FROM \$4.00 PSF OF UPLAND AREA

DEVELOPMENT READY DATA CENTER SITES CENTERVILLE RD & CTY RD H WHITE BEAR LAKE, MN 55110



JOHN CHIRHART

VP of Sales & Leasing 612.238.4403 JohnChirhart@GaughanCompanies.com

WWW.GAUGHANCOMPANIES.COM

CENTERVILLE RD & CTY RD H, WHITE BEAR LAKE, MN 55110

AVAILABLE AREA

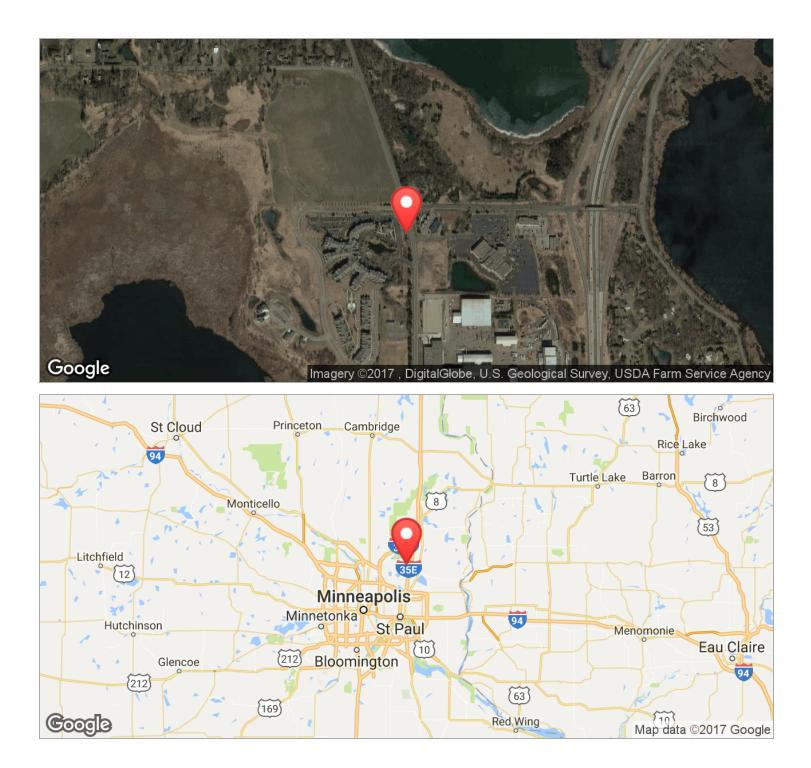
Parcels from 5 to 40 Acres - Will Divide G1: PID 04-30-22-42-0006 30.61 acres (25.73 AC Upland) D1: PID 04-30-22-41-0001 4.70 acres (4.34 AC Upland) D2: PID 04-30-22-41-0002 4.95 acres (3.60 AC Upland)

PROPERTY FEATURES

- Prime Ramsey County Location
- Among Best Remaining Data Center Sites in Metro Area
- Zoned I-1, Light Industrial
- Municipal Sewer and Water to Site
- Outside Flight Path & 100 Year Flood Plain
- Cooperative Municipality, Utility and Fiber Providers
- Discounted Customer Specific Electric Rates for Data Centers
- Redundant Distribution, Substation and Transmission Feeds
- Electric Capacity Scalable to 50 MVA
- 1/2 Mile From 69 kV Great River Energy Substation
- Miles From 115 kV Xcel Energy Substation
- 2 Miles from Known Redundant Fiber
- Considerable Annual Savings on Cooling
- Significant State and Local Tax Incentives



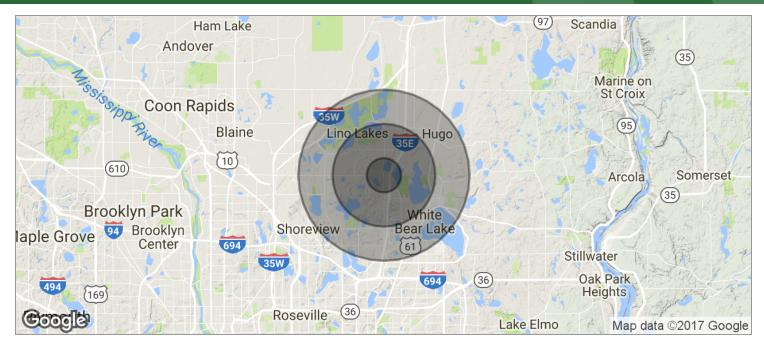
LOCATION MAPS CENTERVILLE RD & CTY RD H, WHITE BEAR LAKE, MN 55110





JOHN CHIRHART VP of Sales & Leasing 612.238.4403 JohnChirhart@GaughanCompanies.com

DEMOGRAPHICS MAP CENTERVILLE RD & CTY RD H, WHITE BEAR LAKE, MN 55110



POPULATION	1 MILE	3 MILES	5 MILES	
TOTAL POPULATION	2,051	21,541	68,984	
MEDIAN AGE	41.3	40.3	40.5	
MEDIAN AGE (MALE)	41.6	39.7	38.5	
MEDIAN AGE (FEMALE)	41.8	41.2	42.2	
HOUSEHOLDS & INCOME	1 MILE	3 MILES	5 MILES	
TOTAL HOUSEHOLDS	701	7,711	26,190	
# OF PERSONS PER HH	2.9	2.8	2.6	
AVERAGE HH INCOME	\$138,014	\$122,595	\$105,924	
AVERAGE HOUSE VALUE	\$407,292	\$419,447	\$374,749	
RACE	1 MILE	3 MILES	5 MILES	
% WHITE	93.8%	94.2%	92.7%	
% BLACK	0.4%	0.5%	1.4%	
% ASIAN	4.2%	3.7%	4.0%	
% HAWAIIAN	0.0%	0.0%	0.0%	
% INDIAN	0.2%	0.2%	0.2%	
% OTHER	0.0%	0.2%	0.3%	
ETHNICITY	1 MILE	3 MILES	5 MILES	
% HISPANIC	1.8%	1.7%	1.9%	

* Demographic data derived from 2010 US Census

