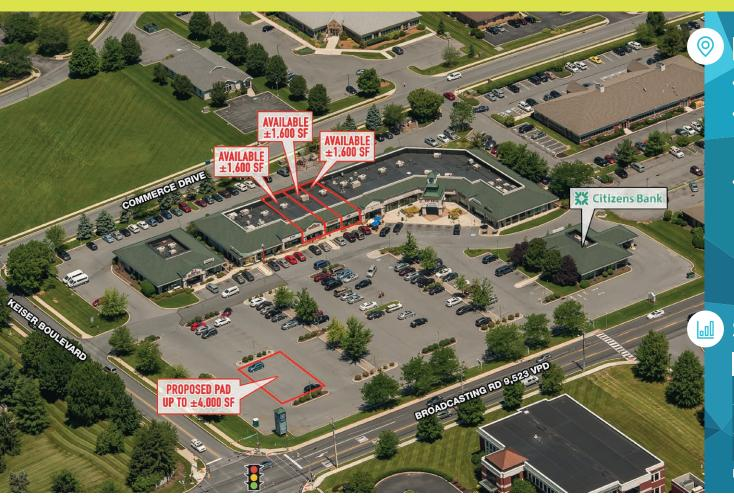
VILLAGE SQUARE

90 COMMERCE DRIVE

WYOMISSING, PA

±1,600 - 4,800 SF AVAILABLE FOR LEASE



property highlights.

- Inline space and pad available
- Located in the center of several office centers including Commerce Office Center and Westview Office Park
- Local retailers include: KOHLS



LAZBOY

stats.

2016 DEMOGRAPHICS*	1 MILE	2 MILES	3 MILES
EST. POPULATION	7,608	26,281	71,776
EST. HOUSEHOLDS	3,371	10,856	27,418
EST. AVG. HH INCOME	\$93,128	\$85,744	\$72,817

BROADCASTING ROAD TRAFFIC COUNT: 9,523 VPD *ESRI 2016



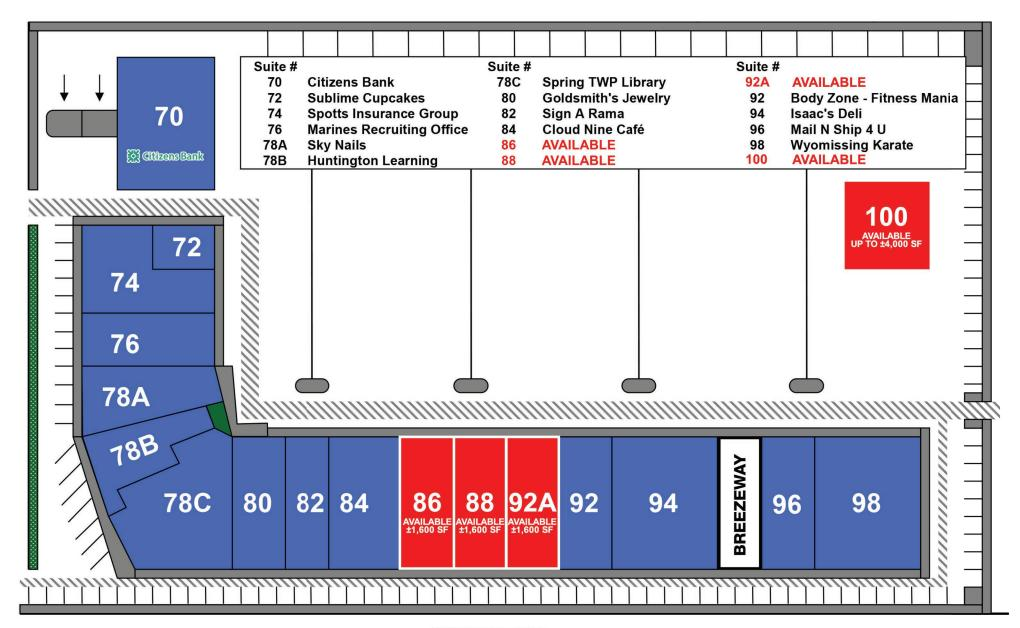
get in touch.

AMANDA WALKER

office 215.893.0300 direct 215.282.0157 awalker@metrocommercial.com

MELISSA LIPPE

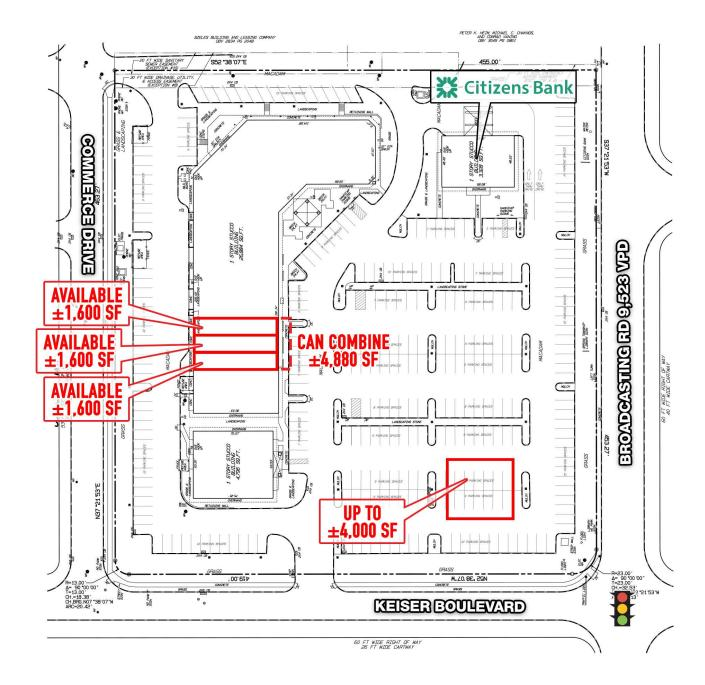
office 610.825.5222 direct 610.260.2677 mlippe@metrocommercial.com



COMMERCE DRIVE

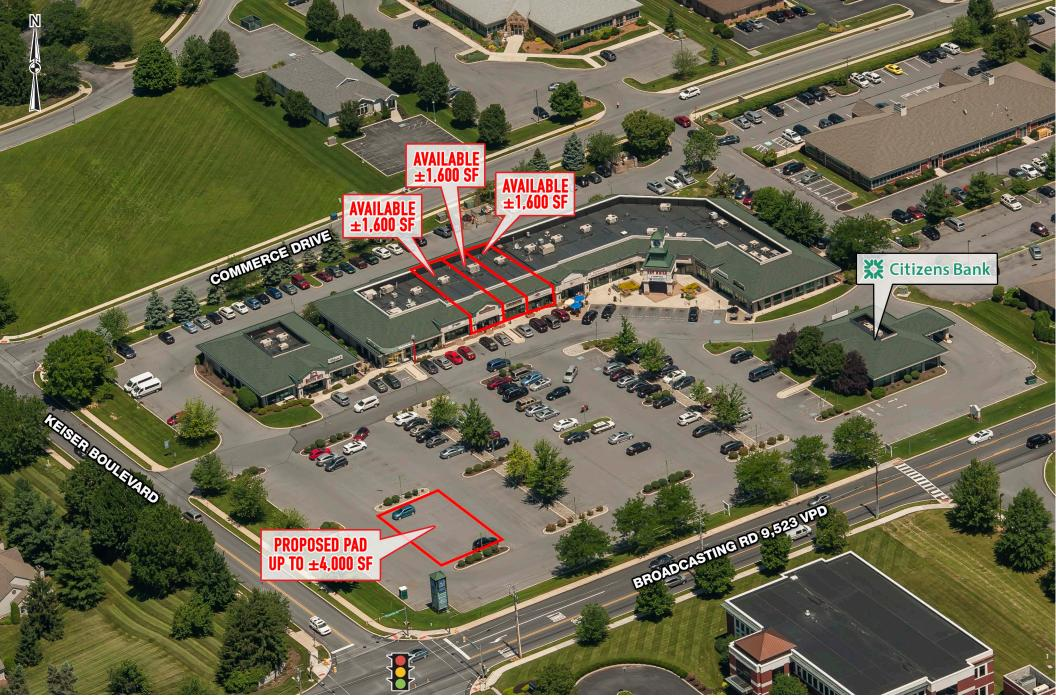
The information and images contained herein are from sources deemed reliable. However, Metro Commercial Real Estate, Inc. makes no representation whatsoever as to their accuracy or authenticity. Images shown may be modified for illustrative purposes. Images may be out-of-date and not current. 2.1.17





The information and images contained herein are from sources deemed reliable. However, Metro Commercial Real Estate, inc. makes no representation whatsoever as to their accuracy or authenticity. Images shown may be modified for illustrative purposes. Images may be out-of-date and not current. 2.1.1

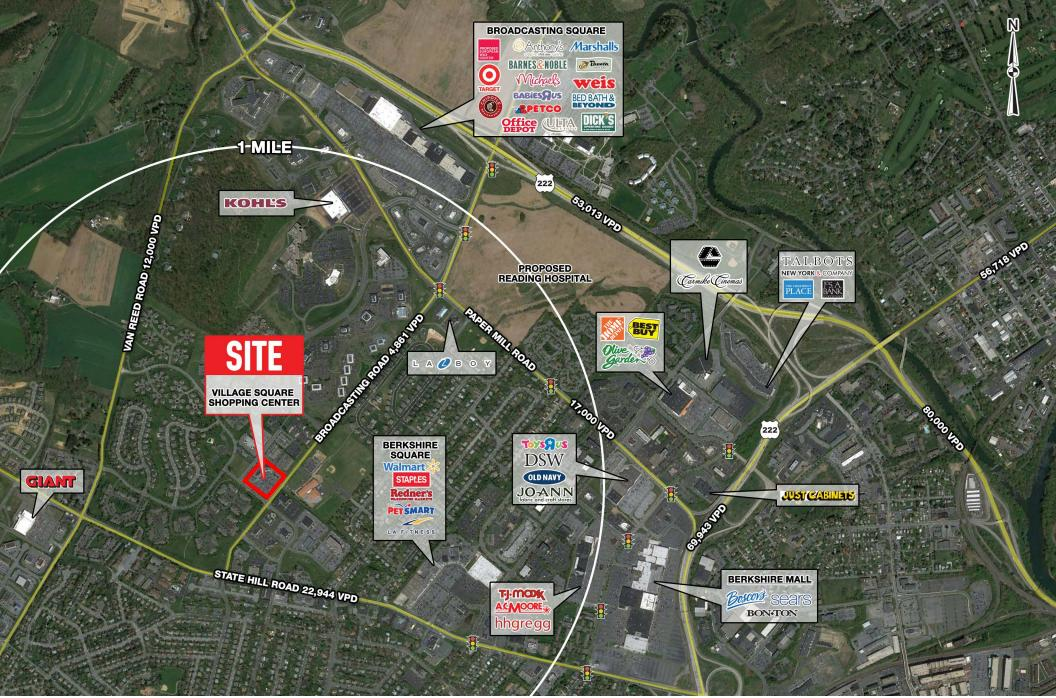




The information and images contained herein are from sources deemed reliable. However, Metro Commercial Real Estate, Inc. makes no representation whatsoever as to their accuracy or authenticity. Images shown may be modified for illustrative purposes. Images may be out-of-date and not current. 2.1.







The information and images contained herein are from sources deemed reliable. However, Metro Commercial Real Estate, Inc. makes no representation whatsoever as to their accuracy or authenticity. Images shown may be modified for illustrative purposes. Images may be out-of-date and not current. 2.1



